May 04, 2009

Nonresidential Construction Spending: Surprise Jump in March

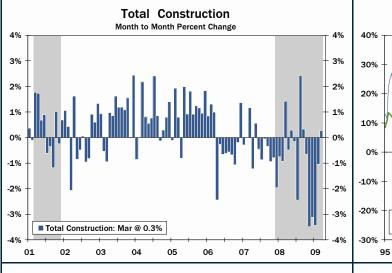
Total construction spending increased 0.3 percent in March, far exceeding expectations. Residential construction spending fell 4.1 percent. Nonresidential construction spending rose 2.0 percent on the month driven by lodging, power and manufacturing. However, the gain is not expected to stick. Nonresidential will likely post declines well into 2010.

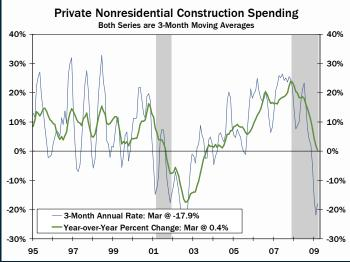
Residential Construction Spending Looking for Bottom

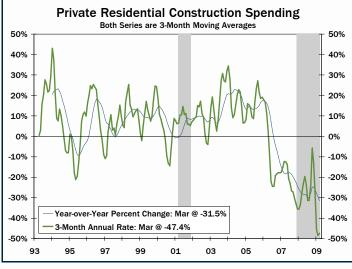
 Total construction spending rose 0.3 percent driven by an unexpected increase in nonresidential construction spending. Residential construction spending was down 4.1 percent on the month. While residential construction has accounted for the bulk of declines in recent months, signs of tentative stabilization in the housing market should begin to help slow the pace of residential construction declines.

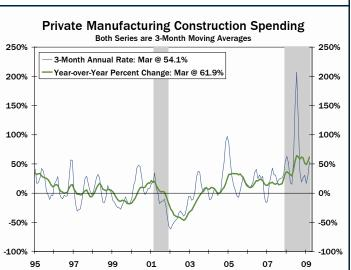
Surprise Increase for Nonresidential Construction Spending

 Nonresidential construction spending rose 2.0 percent on the month driven by increases in private lodging, power and manufacturing which increased 5.3 percent, 8.6 percent and 2.9 percent, respectively. However, we do not expect the gains to stick. Petroleum structures will likely pull down manufacturing construction spending in coming months as the rig count and footage drilled are down substantially.









Wachovia Economics Group publications are published by Wachovia Capital Markets, LLC ("WCM"). WCM is a US broker-dealer registered with the US Securities and Exchange Commission and a member of the New York Stock Exchange, the Financial Industry Regulatory Authority, and the Securities Investor Protection Corp. This report is for your information only and is not an offer to sell, or a solicitation of an offer to buy, the securities or instruments named or described in this report. Interested parties are advised to contact the entity with which they deal, or the entity that provided this report to them, if they desire further information. The information in this report has been obtained or derived from sources believed by Wachovia Capital Markets, LLC, does not represent that this information is accurate or complete. Any opinions or estimates contained in this report represent the judgment of Wachovia Capital Markets, LLC, at this time, and are subject to change without notice. © 2009 Wachovia Capital Markets, LLC.